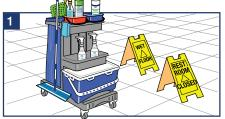
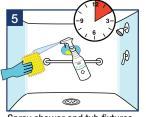
Shower Room Cleaning

1890 Chrysler Dr. Belvidere, IL 61008 815-547-3737 sales@2hdi.com www.HDi3.com





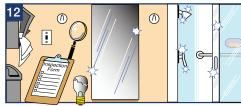
Gather equipment.



Spray shower and tub fixtures with disinfectant. DO NOT WIPE!



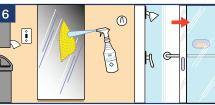
Spot clean high touch surfaces. Using Peroxide based cleaner.



Inspect your work and report any repairs as needed.



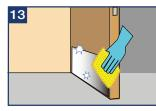
Knock on door. Announce yourself, if in use return later. Place wet floor sign at entranceway.



Clean mirrors and glass.



Disinfect shower and wipe clean with yellow cloth.

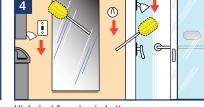


Spot check kick plates. Clean with stainless steel cleaner and a CLEAN vellow cloth.



Provided by:

Wear personal protective equipment.



High dust from top to bottom.



Empty trash cans. Remove liners. Disinfect trash can, replace and tie liners. Return trash can to original place.

11



Spray stainless steel cleaner onto a CLEAN yellow cloth. Wipe bright work clean.





Remove gloves and dispose of them properly. Turn off lights and close door. Remove wet floor sign.



