## **Carpet Spotting**



Provided by:

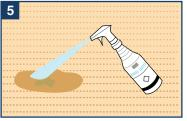
3



1890 Chrysler Dr. Belvidere, IL 61008 815-547-3737 sales@2hdi.com www.HDi3.com



Gather equipment.



Apply water, then the proper chemical to the spot.



Wear proper personal protective equipment.



WE



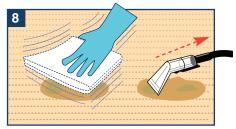
Remove excess solids.



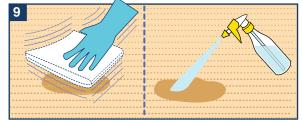
Allow 5 minutes dwell time.



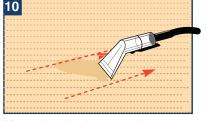
Using a blunt edge, gently agitate toward the center of the spot.



Either blot with a clean white towel or extract with a hand extractor. Do not rub spot.



When hand spotting, blot up spot and rinse with clean water. Repeat as needed. Do not rub spot.



When using a hand extractor, rinse carpet with clean water. Repeat as needed. The final pass should be without water.



## **Green Cleaning Tips**

- Clean up spills as soon as possible.
- Try to minimize the amount of moisture applied to the carpet.
- Notify occupants when removing spots in a facility.
- Particular attention should be paid to food spills so as to prevent pests in the area.
- Use properly diluted products, preferably through a dispensing system.

## Pro-Link, Inc.